


OUTDOOR

LAYING PATTERNS GUIDANCE

Repeating Sandstone Laying Pattern.





Pack Contents Sandstone:

A = 17 of 900x600

B = 17 of 600x600

C = 17 of 600x290

D = 17 of 290x290

Pack Coverage: 19.70sqm

Pack Contents Limestone:

A = 17 of 900x600

B = 17 of 600x600

C = 17 of 600x290

D = 13 of 290x290

Pack Coverage: 19.35sqm

Note: this is the total area of paving only and does not include pointing gaps, which will increase the area paved

IF YOU NEED ANY ADVICE PLEASE CONTACT A MEMBER OF STAFF AT YOUR LOCAL DEPOT, ON ONE OF THE NUMBERS BELOW, WHO WILL BE HAPPY TO ADVISE YOU ON ANY OF OUR PRODUCTS.

PORTSMOUTH **02392 652923** MON-FRI 7:30-16:30 SAT 9:00-14:00 POOLE 01202 736629 MON-FRI 8:00-16:30 SAT 9:00-14:00 ROMSEY **01794 322908** Mon-Fri 7:30-16:30 sat 9:00-14:00

TADLEY 01183 342256 MON-FRI 8:00-16:30 SAT 9:00-14:00 WINCHESTER 01962 883708 MON-FRI 7:30-16:30 SAT 9:00-14:00







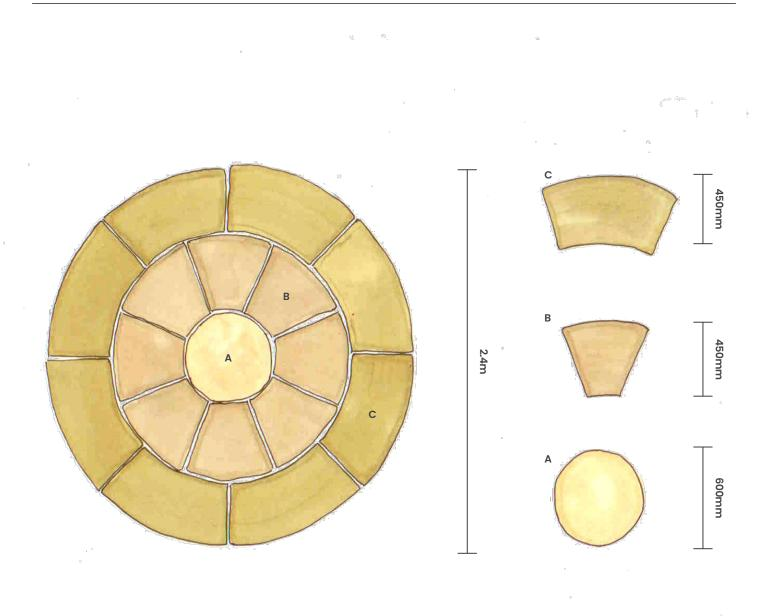
0;

IF YOU NEED ANY ADVICE PLEASE CONTACT A MEMBER OF STAFF AT YOUR LOCAL DEPOT, ON ONE OF THE NUMBERS BELOW, WHO WILL BE HAPPY TO ADVISE YOU ON ANY OF OUR PRODUCTS.

PORTSMOUTH **02392 652923** MON-FRI 7:30-16:30 SAT 9:00-14:00 POOLE **01202 736629** MON-FRI 8:00-16:30 SAT 9:00-14:00 ROMSEY **01794 322908** MON-FRI 7:30-16:30 SAT 9:00-14:00 TADLEY **01183 342256** MON-FRI 8:00-16:30 SAT 9:00-14:00 WINCHESTER 01962 883708 MON-FRI 7:30-16:30 SAT 9:00-14:00





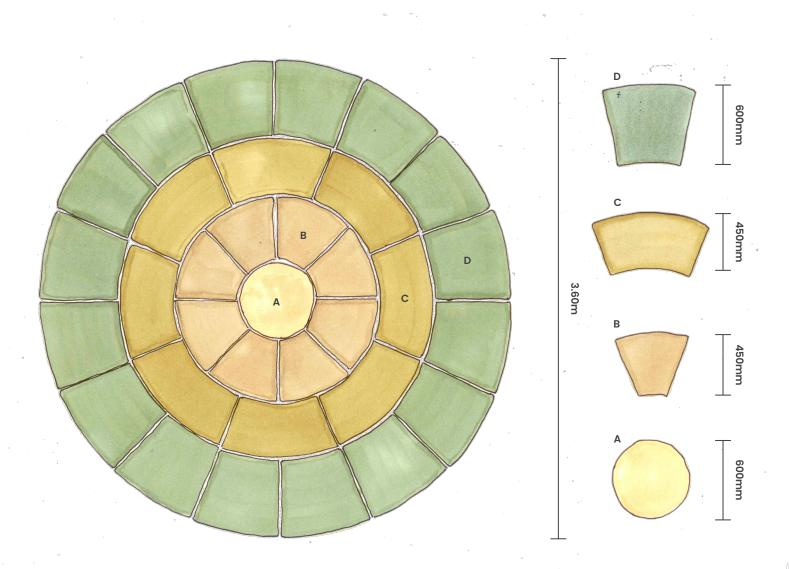


IF YOU NEED ANY ADVICE PLEASE CONTACT A MEMBER OF STAFF AT YOUR LOCAL DEPOT, ON ONE OF THE NUMBERS BELOW, WHO WILL BE HAPPY TO ADVISE YOU ON ANY OF OUR PRODUCTS.

PORTSMOUTH **02392 652923** MON-FRI 7:30-16:30 SAT 9:00-14:00 POOLE **01202 736629** MON-FRI 8:00-16:30 SAT 9:00-14:00 ROMSEY 01794 322908 MON-FRI 7:30-16:30 SAT 9:00-14:00 TADLEY **01183 342256** MON-FRI 8:00-16:30 SAT 9:00-14:00 WINCHESTER **01962 883708** MON-FRI 7:30-16:30 SAT 9:00-14:00







IF YOU NEED ANY ADVICE PLEASE CONTACT A MEMBER OF STAFF AT YOUR LOCAL DEPOT, ON ONE OF THE NUMBERS BELOW, WHO WILL BE HAPPY TO ADVISE YOU ON ANY OF OUR PRODUCTS.

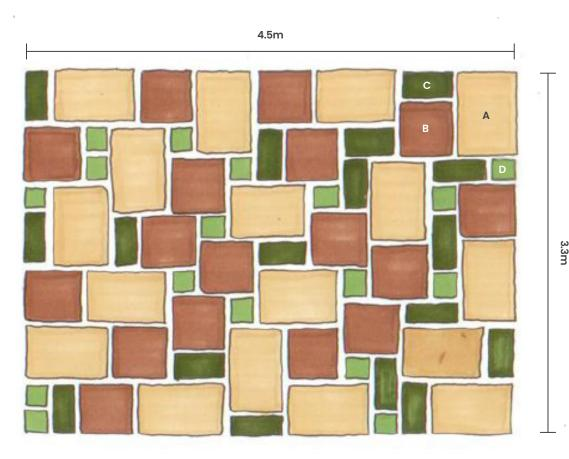
PORTSMOUTH **02392 652923** MON-FRI 7:30-16:30 SAT 9:00-14:00

POOLE **01202 736629** MON-FRI 8:00-16:30 SAT 9:00-14:00 ROMSEY 01794 322908 MON-FRI 7:30-16:30 SAT 9:00-14:00 TADLEY **01183 342256** MON-FRI 8:00-16:30 SAT 9:00-14:00 WINCHESTER **01962 883708** MON-FRI 7:30-16:30 SAT 9:00-14:00



Standard Sandstone Laying Pattern.





Pack Contents Sandstone:

A = 17 of 900x600

B = 17 of 600x600

C = 17 of 600x290

D = 17 of 290x290

Pack Coverage: 19.70sqm

,	Pack Contents Limestone:
5	A = 17 of 900x600
	B = 17 of 600x600
	C = 17 of 600x290
	D = 13 of 290x290
	Pack Coverage: 19.35sqm

Note: this is the total area of paving only and does not include pointing gaps, which will increase the area paved

IF YOU NEED ANY ADVICE PLEASE CONTACT A MEMBER OF STAFF AT YOUR LOCAL DEPOT, ON ONE OF THE NUMBERS BELOW, WHO WILL BE HAPPY TO ADVISE YOU ON ANY OF OUR PRODUCTS.

PORTSMOUTH **02392 652923** MON-FRI 7:30-16:30 SAT 9:00-14:00


10 BI 0.2

POOLE 01202 736629 MON-FRI 8:00-16:30 SAT 9:00-14:00 ROMSEY **01794 322908** MON-FRI 7:30-16:30 SAT 9:00-14:00 TADLEY 01183 342256

WINCHESTER 01962 883708 MON-FRI 7:30-16:30 SAT 9:00-14:00







Paving sizes:

A = 600 x 400mm

B = 400 x 400mm

C = 400 x 200mm

Note: this is the total area of the Paving only and does not include pointing gaps, which will increase the area covered

IF YOU NEED ANY ADVICE PLEASE CONTACT A MEMBER OF STAFF AT YOUR LOCAL DEPOT, ON ONE OF THE NUMBERS BELOW, WHO WILL BE HAPPY TO ADVISE YOU ON ANY OF OUR PRODUCTS.

PORTSMOUTH **02392 652923** MON-FRI 7:30-16:30 SAT 9:00-14:00

POOLE 01202 736629 MON-FRI 8:00-16:30 SAT 9:00-14:00 ROMSEY 01794 322908 MON-FRI 7:30-16:30 SAT 9:00-14:00 TADLEY **01183 342256** MON-FRI 8:00-16:30 SAT 9:00-14:00

WINCHESTER 01962 883708 MON-FRI 7:30-16:30 SAT 9:00-14:00